

# Switch on-switch off small-scale mining: Environmental performance in a life cycle perspective

Antoine Beylot, Stéphanie Muller, Juliana Segura-Salazar, Pablo Brito-Parada, Anshul Paneri, Xiaoyu Yan, Frédéric Lai, Richard Roethe, Gareth Thomas, Frédéric Goettmann, et al.

## ▶ To cite this version:

Antoine Beylot, Stéphanie Muller, Juliana Segura-Salazar, Pablo Brito-Parada, Anshul Paneri, et al.. Switch on-switch off small-scale mining: Environmental performance in a life cycle perspective. Journal of Cleaner Production, 2021, 312, pp.127647. 10.1016/j.jclepro.2021.127647. hal-03745564

## HAL Id: hal-03745564 https://brgm.hal.science/hal-03745564v1

Submitted on 13 Jun 2023

**HAL** is a multi-disciplinary open access archive for the deposit and dissemination of scientific research documents, whether they are published or not. The documents may come from teaching and research institutions in France or abroad, or from public or private research centers. L'archive ouverte pluridisciplinaire **HAL**, est destinée au dépôt et à la diffusion de documents scientifiques de niveau recherche, publiés ou non, émanant des établissements d'enseignement et de recherche français ou étrangers, des laboratoires publics ou privés.



Distributed under a Creative Commons Attribution - NonCommercial 4.0 International License

## Switch on-switch off small-scale mining: environmental performance in a life cycle perspective

Antoine Beylot<sup>a\*</sup>, Stéphanie Muller<sup>a</sup>, Juliana Segura-Salazar<sup>b</sup>, Pablo Brito-Parada<sup>b</sup>, Anshul Paneri<sup>c</sup>, Xiaoyu Yan<sup>c</sup>, Frédéric Lai<sup>a</sup>, Richard Roethe<sup>d</sup>, Gareth Thomas<sup>e</sup>, Frédéric Goettmann<sup>f</sup>, Marius Braun<sup>g</sup>, Saeid Moradi<sup>c</sup>, Rob Fitzpatrick<sup>c</sup>, Kathryn Moore<sup>c</sup>, Jérôme Bodin<sup>a</sup>

a Bureau de Recherches Géologiques et Minières BRGM, 3 avenue Claude Guillemin, BP 36009, 45060 Orléans Cedex 2, France

b Department of Earth Science and Engineering, Imperial College London, London SW7 2AZ, United Kingdom

c Camborne School of Mines, University of Exeter, Daphne du Maurier Building, Penryn TR10 9FE, United Kingdom

d Mineco Limited, 5<sup>th</sup> Floor, Stephenson House, 2 Cherry Orchard Road, Croydon CRO 6BA, United Kingdom

e Metal Innovations UK, Unit 68 Vale Business Park, Llandow, Cowbridge CF71 7PF, United Kingdom

f Extracthive, 1637 Chemin de la Montagne, 84700 Sorgues, France

g Institute of Mineral Resources Engineering, RWTH Aachen University, Wüllnerstr. 2, 52062 Aachen, Germany

\* corresponding author : a.beylot@brgm.fr

## 1 Abstract

2 A switch on-switch off (SOSO) approach to mining relies on an integrated modular and mobile plant. 3 It is appropriate for rapid start-up and cessation of production from ore deposits that have economic 4 viability dependent on fluctuating commodity prices. This study aims at assessing the environmental 5 performance of the SOSO approach in a life cycle perspective, using evidence collected during its 6 pilot-scale implementation on a high-grade lead deposit located in Bosnia-Herzegovina. The deployed 7 modules include: i) a selective mining tool, ii) a comminution module with crusher and screen, and iii) 8 a gravity separation module with screen, spirals and a shaking table. The Life Cycle Inventory is based 9 on a comprehensive and transparent set of data, drawn from the on-site pilot tests, completed with 10 additional calculations (including process simulation with USIM-PAC®), scenarios (regarding energy), 11 and some generic data and assumptions. The potential environmental impacts are calculated 12 considering 13 impact categories of the EF 2.0 impact assessment method. The production of one 13 tonne of Pb concentrate, with a Pb-content of 58.7%, induces in particular the potential generation of 897 kg CO<sub>2</sub>-eq. Moreover, the contribution analysis enables identification of the environmental 14 15 hotspots, including the consumption of electricity supplied by on-site diesel generators that 16 contributes to more than 90% of the total impacts in seven impact categories. Finally, this article 17 discusses i) how advantageous the SOSO approach is compared to large-scale lead mining regarding 18 some of its associated key environmental hotspots, ii) the potential for reduction of the impacts 19 associated with electricity consumption, in particular through the implementation of a renewable 20 electricity supply mix (solar photovoltaics and biomass-based), iii) the contributions of equipment 21 and tailings to the total impacts, and iv) the contribution of the SOSO approach to resource 22 accessibility and depletion. The inclusion of data outputs of mineral processing simulation in LCA appears a promising development towards optimization of the SOSO modular process chain, based 23 on life-cycle environmental criteria and accounting for the site-dependent variability of ores and 24 25 processes.

26

27 Key words: LCA, process simulation, lead, small-scale mining, environmental impacts

## 28 **1. Introduction**

29 In 2008, the European Commission (EC) introduced The Raw Materials Initiative that set out a 30 strategy for a more reliable and secure access to raw materials in Europe, viewed as crucial to the 31 competitiveness and growth of the European Union (EU) economy (EC, 2008). The sustainable supply 32 of raw materials from within the EU was one of the three pillars of this strategy. Moreover, the EC 33 introduced a list of Critical Raw Materials in 2011, which was updated in 2014 and 2017. More recently, in the context of Europe's ambition to deliver the Green Deal, access to resources has been 34 reaffirmed as a strategic security question by the EC. In particular, there is a requirement to ensure a 35 36 supply of sustainable raw materials, especially those critical for low-carbon technologies, digital, 37 space and defence applications (EC, 2019).

38 Europe has been actively mined over many centuries. Today, the exploitation of former mine sites 39 and of small deposits, where larger mining operations may not be feasible, appears as one of the 40 major opportunities to access raw materials in the European territory (EC, 2013). Europe has a large 41 number of small and complex mineral deposits, particularly of critical and strategic raw materials as 42 reported in European mineral resources databases such as ProMine or Minerals4EU<sup>1</sup> (Cassard et al., 2014; Cassard et al., 2015). However, so far, their exploitation has been considered not economically 43 44 viable, due to a short life-of-mine that cannot justify large capital investment in infrastructure, and 45 insufficient returns (Moore et al., 2020). Accordingly, new business and technology solutions are 46 necessary to enable the small-scale mining (SSM) of these deposits, while ensuring low levels of environmental and social adverse effects (Sidorenko et al, 2020). Compared to artisanal mining, SSM 47 48 in Europe will i) have higher overheads, ii) use advanced extraction and processing technologies, and 49 iii) employ small but trained workforce (Sidorenko et al., 2020). Switch on-switch off (SOSO) is one 50 approach to small-scale mining, which relies on modularised mobile plants, transported between 51 sites and adaptable to the local site-conditions. In this context, the EU-funded project IMP@CT<sup>2</sup> 52 proposed to develop a new SOSO mining approach to exploit the valuable deposits that are not 53 amenable to large-scale mining operations. The project ended with two on-site pilot test works 54 respectively on the lead mine of Olovo (Bosnia-Herzegovina) and on the Veliki Majdan mine for 55 processing antimony ore from the Zajača deposit (Serbia) (Moore et al., 2020; Moore, 2019; Moore et al., 2018; Bodin et al., 2019). These two deposits are representative of a number of small deposits 56 57 in Europe: moderately or extensively explored, previously mined, reasonably well-understood, and 58 therefore potentially representing an excellent opportunity for rapid switch-on production in 59 response to short-term changes in market forces.

<sup>&</sup>lt;sup>1</sup>http://promine.gtk.fi/ and http://minerals4eu.brgm-rec.fr/

<sup>&</sup>lt;sup>2</sup> http://www.impactmine.eu/ and https://cordis.europa.eu/project/id/730411

60 Raw materials have a twofold role with respect to the 17 Sustainable Development Goals established by the United Nations (UN) 2030 Agenda (UN General Assembly, 2015), both hindering and 61 62 contributing to their achievement (Mancini et al., 2019). For instance, the production of metals 63 implies the generation of greenhouse gases, but their use in renewable energy technologies may 64 contribute to limit the greenhouse gases induced by the energy production sector. In the last 20 65 years, Life Cycle Assessment (LCA) has been ever more widely implemented to assess the potential 66 environmental impacts of (primary and secondary) metals production in a cradle-to-gate perspective. 67 Published studies considered either a large set of different metal elements (Nuss and Eckelman, 2014), or a more limited set of specific metal elements such as those potentially targeted in the 68 69 future through the implementation of the IMP@CT SOSO mining approach in Europe. These include, 70 for example, lead (Pb; Davidson et al., 2016; Hong et al., 2017), zinc (Zn; Van Genderen et al., 2016; 71 Qi et al., 2017) or gold (Au; Chen et al., 2018), in some cases focusing only on the production of a 72 concentrate (e.g. Pb and Zn concentrates; Tao et al., 2019).

73 LCA studies in particular enable analysts: i) to provide an overall quantification of the potential 74 environmental impacts of metals production, considering large-scale (regional, or even worldwide) 75 data from operating plants (e.g. regarding Pb and Zn; Davidson et al., 2016; Van Genderen et al., 76 2016); ii) to identify and discuss environmental impact hotspots along the process chains either at a 77 fully operating stage or at a development stage (e.g. regarding Zn, Qi et al., 2017; Pb and Zn concentrates, Tao et al., 2019; Au, Chen et al., 2018); iii) to further analyse the environmental 78 79 benefits of potential actions on these hotspots (e.g. regarding Pb and manganese; Hong et al., 2017; 80 Zhang et al., 2020); and iv) to support the comparison between several options of processing routes, 81 based on their environmental performance (e.g. regarding Au; Elomaa et al., 2020).

82 The contribution of the mining and concentration stages to the overall environmental impacts of 83 metals production is relatively important (as e.g. observed by Nuss and Eckelman, 2014; Davidson et 84 al., 2016; Qi et al., 2017). This implies that improvement of the environmental performance of these 85 stages would benefit the whole metals production chain, to an extent that depends on the impact 86 categories and the metals concerned. Although LCA has been extensively applied to the minerals industry, mining and processing operations are still often described using generic, averaged values or 87 88 "black box models", rendering the identification of environmental hotspots difficult (Segura-Salazar 89 et al., 2019).

In this context, this study aims at assessing the environmental performance of the SOSO mining
 approach in a life cycle perspective, considering its pilot-scale implementation on a high-grade lead
 deposit located in Bosnia-Herzegovina. Beyond the quantification of the potential environmental

impacts of the SOSO mining approach, the objective is twofold: i) identifying the main contributions
to impacts ("environmental hotspots"), and ii) accordingly discussing potential areas for
improvements and risks of trade-offs in impacts in the future development and widespread use of
the SOSO mining approach.

## 97 **2. Method**

98

## 99 2.1 IMP@CT process-chain description

100 The IMP@CT project has developed an integrated, mobile solution combining selective underground 101 mining with ore sorting and adaptable flowsheet designs for processing different types of ores. In 102 particular, a prototype mining tool for selective mining of narrow veins, steeply dipping high-grade 103 deposits has been specifically developed in the framework of the project. Ore processing 104 technologies are deployed in "modules" of equipment including X-ray fluorescence (XRF)-based ore 105 sorting, ore comminution, and gravity separation. These mineral processing unit operations and their 106 ancillary equipment are containerized so that they can be stored, transported from site to site, 107 rapidly deployed and (re)-commissioned, and readily operated.

The IMP@CT SOSO approach can be adapted for its application to a range of small European deposits rich in elements such as lead, antimony, and other (including critical) metals (Moore, 2018). In the framework of the IMP@CT project, it has been specifically deployed at a pilot-scale to the case of a Pb-rich deposit located in Olovo (Bosnia-Herzegovina). The Olovo Pb deposit is hosted by carbonate rocks where cerussite (PbCO<sub>3</sub>) is the main mineral (Palinkaš et al. 2008; 2016).

113 In Olovo, the deployed modules of the IMP@CT solution included: i) a selective mining tool to extract 114 a high-grade cerussite ore from mineralized veins (5-6% of lead); ii) a comminution module with 115 crusher and screen in order to reduce the ore into particles smaller than 5 mm; and iii) a 116 classification and gravity separation module with screen, spirals and a shaking table in order to 117 produce a lead concentrate (50-60% of lead; Figure 1). The deployment of these technologies in 118 Olovo took place at various stages from July 2018 to July 2019 and included transportation, installation, the establishment of health and safety procedures, commissioning and test works. It is to 119 120 be noted that in the case of the Olovo pilot site, the XRF-based ore sorting technology was tested at a 121 pilot scale on sized ore blocks but not integrated into the overall production chain of a cerussite 122 concentrate. In the context of other deposits and depending on their ore characteristics, 123 development and deployment of additional mobile technologies (e.g. flotation, magnetic separation, 124 centrifugal gravity separation, etc.) may be necessary to achieve an efficient recovery of metal-125 bearing minerals other than cerussite.

126 {Figure 1}

128

## 129 2.2 Goal and scope definition

130 The framework for LCA includes the steps of goal and scope definition (this section 2.2), inventory 131 analysis (section 2.3), impact assessment and results interpretation (section 3; EC-JRC, 2010). The 132 goal of this LCA study is to assess the cradle-to-gate environmental performance of the SOSO mining 133 approach, using its pilot-scale application at the Olovo site as a case study. The functional unit is set 134 as "the production of one tonne of Pb concentrate, with a Pb-content of 58.7%". The system 135 boundaries (see Figure 1) include the direct emissions to air and water generated both by the process 136 and by the subsequent process waste (tailings) on-site management; production and consumption of 137 ancillary materials (in this case, electricity and flocculants); production, transport (from site to site) and maintenance of the infrastructures. The downstream treatment of the Pb-concentrate, 138 139 acknowledged to be potentially relevant on an environmental perspective, is however out of the 140 scope of this cradle-to-gate study which focuses on the application of the SOSO approach.

141 In this study, 13 impact categories are considered, applying the European EF Life Cycle Impact 142 Assessment Method (EF method 2.0; Fazio et al., 2018) as implemented in the SimaPro LCA software 143 (version 9), namely: climate change; acidification terrestrial and freshwater; eutrophication 144 terrestrial; eutrophication marine; eutrophication freshwater; respiratory inorganics; photochemical 145 ozone formation; cancer human health effects; non-cancer human health effects; ecotoxicity 146 freshwater; water scarcity; resource use, minerals and metals; and resource use, energy carriers. 147 Among the 16 impact categories of the EF method 2.0, three are therefore disregarded in this study, 148 due to the lack of data specific to the case study (land use) and for the sake of conciseness in results 149 interpretation (ozone depletion and ionising radiation).

150

## 151 2.3 Life Cycle Inventory

152 The foreground system under study (i.e. the process chain applied in Olovo) is modelled by use of primary data drawn from the on-site pilot tests, completed with additional calculations (including 153 154 process simulation with USIM-PAC® software), scenarios (regarding energy), and some generic data 155 and assumptions. These primary data, described in the following sections, have led to the 156 compilation of a full inventory of input and output exchanges with the technosphere and the 157 environment (see the Supporting Information document 1 for the complete set of data and 158 associated metadata). Moreover, the background system (upstream and downstream the pilot plant) 159 is modelled considering secondary data from the ecoinvent v3.5 database, using the cut-off system

model (Weidema et al., 2013; ecoinvent centre, 2019). The obtained Life Cycle Inventories (LCIs)
have been implemented in SimaPro v9 for subsequent Life Cycle Impact Assessment (LCIA)
calculations.

## 163 2.3.1 Process simulation for mass and water balances calculation

The USIM-PAC<sup>®</sup> software (Brochot et al., 2002) has been used to compute the mass balance of the plant and simulate its performance by describing the behaviour of the processed material. The mineral processing simulation relied on a complete flowsheet design, combined with a material model definition and several models of unit operations adjusted on experimental data. The flowsheet of the simulator describes the process as unit operations linked one to each other with material streams. Calibration of predictive mathematical models for each mineral processing unit operation is mandatory to accommodate metallurgical variability, and to provide reliable results.

Pilot-scale test works of the gravity separation module included, for each material stream: flowrates measurement (solid and/or slurry throughput), solid content determination in slurry and sampling of solid material for further analysis (particle size distribution, chemical analysis, mineral liberation). Building on these raw, on-site, measured data, coherent mass balances have been completed using the reconciliation algorithm in USIM-PAC<sup>®</sup>. In other words, estimates have been recalculated for each of the data points relative to total mass, element (Pb) and water balances, by using the mass balance identities along the process chain (Table 1 and Figure 1).

178 Three flowrates (corresponding to the output from the selective miner, and to the flows treated 179 respectively within the comminution and gravity separation modules) have been set as fixed in the 180 reconciliation procedure. Firstly, on-site tests of the selective miner showed a performance rate 181 ranging between 13 and 24 tonnes/hour of cut material in conditions similar to those at the Olovo 182 pilot site. In a conservative approach, supported by the expert opinion of the selective miner 183 developer (Metal Innovations UK), the output flow rate was set to 15 tonnes/hour in this study, 4.25 184 hours a day (of which 3.75 hours actually enable selective extraction for a Run-of-Mine). Secondly, 185 the flows treated within the comminution and gravity separation modules were set to 5 tonnes/hour. This corresponds to the capacity rate tested in Olovo regarding the comminution module and to the 186 187 design capacity of the gravity separation module.

In contrast, both the output flow rates of concentrate and tailings (from the gravity separation step)
and the concentration in Pb in all the input and output flows (ore, concentrate and tailings) have
been i) analysed based on samples collected on-site and ii) recalculated through process simulation
(estimates used in the LCI; Table 1 and Figure 1).

192 {Table 1}

193

194

## 195 2.3.2 Energy consumption

196 Regarding most of the operations implemented in the SOSO approach, the energy consumption is 197 calculated based on the power requirement specifications of each equipment (i.e. nominal power in 198 kW) and on their corresponding duration of operation at the pilot plant to ensure a continuous 199 operation (Braun, 2019). This approach is applied to quantify the energy required for comminution, 200 gravity beneficiation, tailings management, dewatering and, additionally, for a "base load" 201 corresponding to the electricity consumption related to offices, workshops, lighting, etc. (Table 2). 202 This quantification based on the power requirement specifications is expected to result in the 203 overestimation of the actual energy consumed on-site. On the contrary, in the specific case of the 204 selective miner, the actual power requirement (power draw) has been measured on-site (Table 2).

205 {Table 2}

206

During the Olovo pilot tests, the electricity was produced by the use of diesel generators. The latter offer a number of advantages such as flexibility, reliability, low investment costs, etc., which explain their large-scale use in (often remote) mining operation sites (Braun, 2019). The corresponding diesel consumption per kWh of electricity is set to 0.25 litre, as a proxy based on technical sheets (FW Power, 2018) and the expert opinion of the engineers operating the plant. Moreover, the associated emissions to the environment are derived from the generic ecoinvent dataset for diesel generators operation (ecoinvent centre, 2019).

214 Despite poor implementation so far, a number of parameters favour the use of renewable energy 215 systems in the electricity supply of remote mining operations: strong oil price fluctuations, increased 216 environmental awareness and falling prices for renewable energy systems (Braun, 2019; Sitorus and 217 Brito-Parada, 2020). Accordingly, the implementation of a renewable electricity system as a 218 substitute for the diesel-based electricity generation is additionally considered in a scenario analysis. 219 The corresponding containerised renewable system design is selected based on simulation 220 performed for the energy demand scenario presented in Table 2 using the software tool HOMER Pro 221 (Paneri and Yan, 2020; Paneri et al., 2021). The optimum renewable energy system configuration 222 obtained through the simulation includes solar photovoltaics (PV) and biomass-based electricity 223 generation systems, lithium-ion batteries and converters. The main characteristics of this proposed 224 renewable electricity generation system for the Olovo site are presented in Table 3, with complementary information available in the SI document 2. No specific data were available for the modelling of this system in a life cycle perspective, including both on-site emissions (from the biomass generator) and upstream/downstream emissions and consumption of resources (e.g. associated with PV panels production). Accordingly, generic datasets from the ecoinvent database have been primarily used as a proxy, modified to the configuration simulated for the case of Olovo (SI document 2). In particular, the PV system rated capacity has been set as in Table 3.

231 {Table 3}

232

## 233 2.3.3 Modular equipment and its transport

234 The LCI modelling includes the upstream impacts associated with the production of the modular 235 equipment used at the Olovo pilot plant. The masses and composition of equipment have been 236 mainly drawn from the documentation associated with their shipping from the United Kingdom and 237 France (place of development) to Bosnia-Herzegovina (place of pilot tests) during the course of the IMP@CT project (Fitzpatrick and Moradi, 2019). The shipping information provided a detailed set of 238 239 data regarding the total masses of equipment used at each stage (selective miner, comminution 240 module, gravity separation module, water filtration and settling pond) and regarding some of the 241 corresponding compositions (gravity separation and tailings facility). However, only an approximate 242 set of data was available regarding the composition of the selective miner and of the comminution 243 module, therefore requiring complementary assumptions (see Table 4 and SI document 1).

244 {Table 4}

245

The lifetime of each module, and the annual requirement for their maintenance (e.g. regarding the liner of the crusher for the step of comminution) have been set in % of total mass annually replaced considering an estimator's guide from the mining sector (CostMine, 2018) complemented with expert judgement (SI document 1). Finally, the (potential) on-site project lifetime has been set to 3 years as an assumption, from which the total Pb concentrate produced has been deduced. The use of equipment, in mass terms and by type of materials the equipment is made of, has accordingly been reported by tonne of Pb concentrate produced (SI document 1).

The modules of the SOSO approach are intended to be transported from one site to another, by truck. A distance of 125 km is assumed as an average of future operating conditions. This corresponds to the distance between the two pilot sites tested in the course of the IMP@CT project, respectively the Olovo site and the Zajača site (Serbia). Finally, at this stage of development, no information exists on the potential for recycling or reuse of the equipment. Considering their composition (mostly steel), a relatively high but still conservative rate of recycling at end-of-life (80%) is considered as a proxy.

260 2.3.4 Direct emissions from the plant, including tailings

The selective mining and subsequent comminution, as well as on-site hauling, generate dust emissions. In the absence of site-measurements available to estimate the mass of dust emitted per tonne of concentrate, the corresponding emission factors have been drawn from the ecoinvent database as a proxy (ecoinvent centre, 2019, see SI document 1).

265 Moreover, the SOSO approach applied in Olovo generates two types of tailings: respectively, fine 266 tailings (disposed of in a pond), and coarse tailings (stockpiled; Figure 1). The proportion of sulfidic 267 minerals in Olovo tailings is very low due to the predominant carbonate mineralogy of the Olovo 268 deposit. The high percentage of carbonate (acid-consuming) minerals implies the neutralisation of 269 any sulfuric acid that may be produced (personal communication with Marjan Knobloch, 2020). 270 Therefore, the ecoinvent dataset for "non-sulfidic tailings disposal", which considers no emissions 271 from tailings to the environment, is used in this study (ecoinvent centre, 2019). In addition, based on 272 expert opinion, 150 grams of anionic polyacrylamide flocculant are considered to be consumed per 273 dry tonne of tailings in order to maintain process water quality.

274

275

## 276 3 Results and discussion

277

## 278 3.1 Total impacts and contribution analysis

The production of one tonne of Pb concentrate, with a Pb-content of 58.7%, implies the potential generation of 897 kg  $CO_2$ -eq (climate change), 6.27 kg NMVOC-eq (photochemical ozone formation) and 5.37 mol H<sup>+</sup> eq (terrestrial and freshwater acidification), and in the meantime the potential use of 13,025 MJ of energy resources. The complete overview of impacts, distinguishing 13 impact categories, is provided in Table 5.

284 {Table 5}

286 The base load and the gravity separation step represent, respectively, 36%-38% and 35%-36% of the 287 total impacts regarding seven impact categories: climate change, photochemical ozone formation, 288 respiratory inorganics, acidification terrestrial and freshwater, eutrophication marine, eutrophication 289 terrestrial and resource use, energy carriers (Figure 2). The remaining contribution (26%-29%) is 290 shared among selective mining (15%-16%) and, to a lower extent, comminution and tailings 291 management. The consumption of electricity, supplied by on-site diesel generators, globally 292 contributes to 89%-95% of the impacts associated with these seven impact categories (Figure 3). The 293 share in impacts of each process step is directly related, and overall very similar, to the share in the 294 total consumption of electricity. In particular, "base load and dewatering", "gravity separation" and 295 "selective mining" represent, respectively, 41%, 34% and 16% of the total consumption of electricity 296 per tonne of concentrate (Table 2), in line with their contribution to the total impacts (Figure 2). In 297 the specific case of base load and dewatering, the impact is entirely due to the consumption of 298 electricity. On site facilities (offices, shops, storage, laboratories) represent the largest share of 299 electricity consumption and therefore of impacts (28%-30% of the total impacts per tonne of Pb 300 concentrate), while lighting (6%) and dewatering (3%) represent more limited shares.

301

302 {Figure 2}

303 {Figure 3}

304

305 Moreover, regarding four other impact categories (cancer human health effects; ecotoxicity, 306 freshwater; eutrophication, freshwater; and water scarcity), gravity separation stands for 49% to 58% 307 of the impacts per tonne of concentrate. In relation to cancer human health effects, ecotoxicity 308 (freshwater) and eutrophication (freshwater), gravity separation requires the largest mass of 309 equipment (Table 4) with the lowest lifetime (SI document 1), implying a large contribution 310 compared to other process steps. Similarly, comminution represents a relatively large contribution – 311 despite lower than that of gravity separation – regarding these three impact categories (from 16% to 312 22%), also mainly associated with the use of equipment. Overall, still considering these three impact 313 categories, equipment (from 50% to 67% of the total impacts per tonne of concentrate) and, to a 314 lower extent, electricity consumption (30% to 46%) make important contributions. In contrast, for 315 the specific case of water scarcity, electricity consumption is the main contributor (48% of the total). 316 The direct consumption of water in the gravity separation step also represents an important 317 contribution (33% of the total), which adds to the impact of electricity consumption, subsequently 318 driving the major contribution of gravity separation among all the process steps (Figure 2).

319 Finally, regarding the two remaining impact categories (resource use, minerals and metals, and non-320 cancer human health effects), the direct exchanges with the environment drive the impact. Firstly, 321 the impact on resource use, minerals and metals, is almost entirely (more than 99.9%) associated 322 with the extraction of lead at the Olovo mine, in the selective mining step. Secondly, regarding non-323 cancer human health effects, lead emissions to air represent a major share of the impact (80%). In 324 this study, emissions of lead as well as emissions of dust have been modelled considering secondary, 325 literature-based, datasets. These emissions have been associated with the step of comminution in 326 the presentation of results (Figure 2) but are in fact also partly induced by selective mining and 327 hauling.

328

329 3.2 Discussion

330

## 331 3.2.1 Potential of the SOSO approach for reducing the environmental impacts of mining and

332 *beneficiation activities* 

The environmental performance of the SOSO approach, and more generally of mining and 333 334 beneficiation activities, is context-specific. It depends in particular on the type of ore extracted (at a 335 given grade, considering a given mineralogy), on the main concentrate produced (at a given grade), 336 on the potential co-productions, on the exchanges with the technosphere and their environmental 337 impacts, etc. Therefore, the results of this study cannot be comprehensively compared with the 338 environmental performance of lead concentrate as found in the literature of LCA studies. The latter, 339 however, may be particularly insightful regarding the extent to which the SOSO approach can enable 340 mining operators to tackle some of the key environmental hotspots identified regarding the cradleto-gate production of lead concentrates. 341

342 Firstly, in the case of a lead-zinc mine located in the Guangdong province of China, Tao et al. (2019) 343 report that the underground mining represents more than half of the impacts regarding a number of 344 impact categories including climate change, terrestrial acidification, marine eutrophication, 345 photochemical oxidant formation, particulate matter formation, and fossil depletion impact 346 categories. Similarly, in the ecoinvent v3.5 database, the step of blasting induces 62% to 83% of the 347 impact of a lead concentrate production, regarding five impact categories out of the 16 of the EF 2.0 348 impact assessment method: photochemical ozone formation, respiratory inorganics, acidification terrestrial and freshwater, eutrophication marine and eutrophication terrestrial (ecoinvent centre, 349 350 2019; calculations performed with SimaPro version 9). In contrast, the contribution of the mining

351 step to the total burden is far more limited using a SOSO approach. Indeed, the SOSO approach 352 involves selective extraction of the ore, accordingly avoiding the use of explosives and limiting the 353 energy consumption of the mining step (and of the subsequent comminution and grinding steps, 354 thanks to the already fine granularity obtained from the selective miner).

355 The use of chemicals in the exploitation of targeted deposits is a particularly useful metric for 356 comparison of SOSO and conventional approaches. For example, Tao et al. (2019) report that the 357 consumption of copper sulfate in the beneficiation chain of a lead-zinc sulfidic ore is an important 358 contributor to a number of impact categories (human toxicity, ecotoxicity, freshwater 359 eutrophication). Where the SOSO approach targets small deposits that are high-grade, beneficiation 360 can rely more heavily on gravity-based separation processes, therefore limiting the use of chemicals 361 and the potentially important impacts that they generate, upstream in the life cycle. Thus, the 362 limited use of chemicals in the SOSO exploitation of the targeted deposits is beneficial to the 363 environmental performance of the concentrate production.

364

## 365 3.2.2 On the contribution of electricity consumption, and the potential for its reduction

Electricity consumption represents an important share of the impacts associated with the production
of Pb concentrate. This implies that any ambition to reduce the environmental impacts of the SOSO
approach should target, as a first priority, the electricity *demand* and *supply*.

369 On the *demand* side, the results firstly highlight that measures to reduce electricity consumption and 370 its associated environmental impacts should not be limited to the process chain, but should instead 371 consider the whole mine in a holistic perspective, including the electricity consumption associated to 372 ancillary equipment. The quantification of the actual impact of these ancillary consumptions would 373 require a refined approach based on site-measurements. This would create opportunity for potential 374 impact reduction thanks to e.g. a different organization of the mine. As the most electricity 375 demanding process operation steps, gravity separation and to a lower extent selective mining would 376 be subject to particular scrutiny in attempts to reduce the environmental impacts of the SOSO 377 approach.

In most cases in this study, values of energy consumption were estimated considering nominal power rather than power draw. This implies that the impact assessment results correspond to the "upper bound" of impacts: a lower electricity consumption, and subsequently lower impacts, can be expected based on site-measured data. For example, the electricity consumption associated with the selective miner is dependent on the ore crushability, which varies from site to site as a function of

the ore extracted. In this study, the measured value used in the modelling (1.7 kWh/tonne of Run-of-Mine) is less than half of the value based on the nominal power.

385 On the supply side, when implementing a diesel generator as during the Olovo pilot tests, diesel 386 consumption is a key parameter, so far only estimated based on technical sheets as a proxy and 387 therefore still uncertain. Considering the seven impact categories for which the diesel-based supply 388 of electricity is the key driver of impacts (climate change, photochemical ozone formation, 389 respiratory inorganics, acidification terrestrial and freshwater, eutrophication marine, eutrophication 390 terrestrial and resource use, energy carriers), a 10%-lower consumption of diesel (0.225 litre/kWh 391 rather than 0.25 litre/kWh) would imply impacts around 9% lower. Therefore, the efficiency of the 392 diesel generator (in litre diesel/kWh) is an important lever to be further investigated and improved in 393 order to reduce the environmental impacts of the SOSO approach. Moreover, the implementation of 394 a renewable electricity mix as described in Table 3 and in the SI document 2 is also a potential option 395 for environmental impact reduction. It leads to lower impacts regarding eight impact categories out of the 13 under study (Figure 4). In particular, the impact of Pb concentrate production would 396 397 potentially amount to 201 kg CO<sub>2</sub>-eq per tonne of concentrate, which is 78% lower than in the diesel-398 based reference scenario. Important impact reductions are also observed regarding resource use, 399 energy carriers (-79%), eutrophication terrestrial and eutrophication marine (-60%), photochemical 400 ozone formation (-59%), acidification terrestrial and freshwater (-58%), and respiratory inorganics (-401 47%). However, the impacts associated with Pb concentrate production are notably larger regarding 402 three impact categories: eutrophication, freshwater (18% larger), ecotoxicity, freshwater (26%) and 403 non-cancer human health effects (47%). Therefore, a renewable electricity mix globally enables a 404 reduction in impact for most impact categories but there are some trade-offs. This is mainly due to 405 the PV plant, which contributes to 86% of the impact of electricity supply regarding eutrophication freshwater (mainly due to the use of reagents in the production of PV cells), and to the biomass 406 407 generator, which contributes to 73% and 92% of the impact of electricity supply on ecotoxicity 408 freshwater and non-cancer human health effects (mainly due to the management of ashes and to 409 direct air emissions from combustion). The modelling of the renewable electricity mix is based on a 410 scenario, supported by secondary datasets to model the LCI, not site data. The use of site-specific 411 (primary) datasets is an important perspective to refine the quality of the modelling and of the 412 associated impact assessment results.

413 {Figure 4}

414

#### 416 *3.2.3 On the contribution of equipment: CAPEX do not only influence the economic evaluation*

The integrated mobile equipment is the main innovation in the SOSO concept. Whereas many LCA studies neglect the production of capital goods (CAPEX) necessary to manufacture a good, in this study equipment (primarily metal-based) is a relatively important contribution to the impacts regarding three impact categories: cancer human health effects; ecotoxicity, freshwater; and eutrophication, freshwater. These results are in line with those of Frischknecht et al. (2007) who observed that freshwater ecotoxicity and human toxicity are more sensitive towards an inclusion or exclusion of capital goods in the LCA of products and services, compared to other impact categories.

As a consequence, the parameters associated with the use of equipment, such as mass (as presented in Table 4), nature of the materials the equipment is made of, lifetime, etc., have an important influence on the impact of the SOSO approach regarding these impact categories. For example, if the comminution and gravity separation modules are fabricated from only unalloyed steel, instead of containing low-alloyed steel, then the impact of Pb-concentrate production is reduced by 16% to 38% regarding the three impact categories eutrophication, freshwater, ecotoxicity, freshwater and cancer human health effects.

431 However, it is to be noted that there is still some uncertainty in the modelling of both the foreground 432 (primary data of composition) and the background (LCIs of metals) datasets associated with the 433 equipment. More generally, the uncertainty associated with data on infrastructure in LCA, for 434 example in the ecoinvent database through the basic uncertainty factors, is usually larger than that 435 of other economic exchanges (such as energy, material or transport for example; Weidema et al., 2013; Muller et al., 2016). Whereas the mine operator has the ability to directly act on the impact 436 437 source in the case of electricity demand and supply, the main levers to reduce the impact contribution of equipment are more specifically under the responsibility of other operators upstream 438 439 in the life cycle.

440

441

3.2.4 On the contribution of tailings management: site-specific considerations and general modellingissues

In the ecoinvent dataset for non-sulfidic tailings disposal, no emissions from the tailings to the environment are accounted for. However, environmental tests on sample material from the Olovo mine site were carried out, which showed relatively elevated lead concentrations (up to 200 mg/l; personal communication with Marjan Knobloch, 2020) in waters generated from tailings materials.

448 Long term studies are necessary to evaluate the water quality from tailings and to conduct an 449 environmental risk assessment for these. The management of tailings was not identified in the LCIA 450 results as a hotspot, as a function of the dataset used and under the assumption that the 451 construction of the tailings pond complies with the latest and best technical knowledge. 452 Nevertheless leaks and failures could entail a risk of impact on human health and ecotoxicity in a context of missing long term environmental risk studies. Tailings management should therefore be 453 454 considered as an unquantified risk in the case of industrial implementation of the SOSO approach in 455 Olovo or other places.

456 Fine tailings generated using the SOSO approach still contain about 5% of Pb, which is close to the 457 lead content in the Run-Of-Mine (5 to 6% Pb). This means that only low recovery of fine cerussite (i.e. 458 below 63 microns) is achievable so far. Thus, SOSO-compatible ways of improvement for the 459 recovery of fine cerussite, such as centrifugal gravity separation, are to be investigated in order to 460 maximize lead recovery using the SOSO approach. At the same time, such improvement will reduce 461 the deportment of lead towards the tailings pond, and in a certain extent towards the environment. 462 Mineral processing optimization holds the key to resource efficiency and low-impact tailings 463 management.

464 This conclusion particularly holds in the context of the exploitation of sulfidic minerals, inducing the subsequent generation and disposal of sulfidic tailings. As a sensitivity analysis, the SOSO approach is 465 466 considered to be applied to a sulfidic mineral ore, instead of a non-sulfidic ore as in Olovo. By 467 assumption, the amount of tailings generated per tonne of concentrate produced is set equivalent to 468 that of the Olovo case study, and the corresponding leachate emissions to the environment are 469 modelled based on the associated ecoinvent dataset (ecoinvent, 2019; Doka, 2008). The disposal of 470 sulfidic tailings, instead of non-sulfidic tailings, overall implies a larger impact of Pb concentrate 471 production by a factor of 2 regarding ecotoxicity, freshwater, and a factor of 72 regarding 472 eutrophication, freshwater. The management of tailings is thus reinforced as a potential issue for the 473 environmental performance of the SOSO approach, especially where sulfidic ores are exploited. A 474 more refined quantification would be necessary to precisely evaluate to what extent, and in which contexts of tailings characteristics (including mineralogy) and disposal techniques, the disposal of 475 476 tailings is actually a key environmental hotspot. Promising developments are currently on-going 477 regarding the estimation of releases from mine tailings to the environment for their integration into 478 LCA calculations, for example by implementing reactive transport modelling to account for local 479 characteristics (Muller et al., 2019).

## 481 3.2.5 On the contribution of the SOSO approach to resource accessibility, and depletion

The Abiotic Depletion Potential (ADP) is the characterization approach used to calculate the impact associated with minerals and metals resource use in the EF 2.0 method. It is based on the concept of depletion: the extraction of a resource from the Earth's crust, which implies the reduction of the corresponding geological stocks, is considered to contribute to this resource depletion. In this LCA study, more than 99.9% of the impact on minerals and metals resource use is due to the extraction of Pb from the ground (hotspot elementary flow) in the selective mining step (hotspot process).

488 In the inventory, the extraction of resources from the ground is recorded as the amount of target 489 material that is contained in the ore (1,376 kg of lead extracted from the ground per tonne of lead 490 concentrate produced), similarly to the approach implemented in ecoinvent 3 (Weidema et al., 491 2013). The impact assessment approach considers that this whole quantity contributes to resource 492 depletion, disregarding the contribution of the SOSO approach to the increase in resource 493 accessibility. This is a key limit in a context where the Task Force "Mineral Resources" of the United 494 Nations Environment Programme and SETAC (UNEP-SETAC) "Life Cycle Initiative" defines the 495 safeguard subject for "mineral resources" as "the potential to make use of the value that mineral 496 resources can hold for humans in the technosphere" (with the associated damage "quantified as the 497 reduction or loss of this potential caused by human activity"; Berger et al., 2020). Indeed, firstly, the SOSO approach may enable the exploitation of currently not economically viable deposits, i.e. 498 499 rendering metals in the geological stocks more accessible. It is noteworthy that, at least regarding 500 the 587 kg of lead transferred from the ground to the concentrate (i.e. 43% of the total lead 501 extracted from the ground), the SOSO approach does not reduce - but instead increases - the 502 potential "to make use of the value" of a metal in the ground (lead in Olovo) that is currently not 503 economically exploitable. This is a key beneficial aspect of the SOSO approach regarding the 504 safeguard subject for "mineral resources", that has even justified the investments made for the 505 development of such a solution, but that is not covered in the impact assessment results presented 506 in this article. Moreover, the transfer of lead from the ground to the concentrate thanks to the SOSO 507 approach makes it available in the technosphere for the production of refined lead (potentially used in several life cycles of products). The indicator of impact on minerals and metals resource use 508 509 accordingly does not account for the fact that 43% of the lead extracted (587 kg per tonne of 510 concentrate) are transferred to the concentrate and made more valuable, more easily accessed for 511 use in the economy, than originally in the ground. Accordingly, the SOSO approach applied in Olovo 512 enables to increase the potential to make use of the value that lead can hold for humans in the 513 technosphere, which is not addressed in the impact assessment.

514 Moreover, the "depletion-based" impact assessment approach also has major implications on the 515 contribution analysis and the subsequent eco-design actions that it may support. The 43% of lead 516 transferred to the concentrate are part of the functional unit, and therefore constitutes the lower 517 boundary of impact on minerals and metals resource use in this case study. Indeed, regarding each tonne of concentrate produced, it is impossible to extract less than 587 kg of lead from the ground. 518 519 Therefore, effective actions to reduce the impact of the Pb concentrate production on minerals and 520 metals resource use should focus on the remaining 57% of lead not transferred to the concentrate, 521 but instead "lost" or "dissipated" along the cradle-to-gate production. Recent developments in the 522 LCA field aim to account for these losses (contribution to resource dissipation), rather than for the 523 extraction of mineral resources from the ground (contribution to resource depletion; Beylot et al., 524 2020a; 2020b; 2021; Charpentier Poncelet et al., 2019). In particular Beylot et al. (2020a; 2021) 525 suggest to report the dissipative flows of mineral resources, in mass units, at the unit process level 526 (that is, at the level of the "smallest element considered in the life cycle inventory analysis for which 527 input and output data are quantified"; EC-JRC, 2010). In the case of the SOSO approach applied to 528 the Olovo site, the coherent mass balance enables analysts to precisely trace the 57% of lead 529 extracted from the ground and further dissipated along the cradle-to-gate concentrate production 530 process-chain (43% in the fine tailings and 14% in the coarse tailings). For example, following the 531 approach suggested by Beylot et al. (2021), and considering their so-called "short-term perspective", these flows can reasonably be assumed to be "not accessible to future users" (i.e., dissipative) and 532 533 may therefore be reported as dissipative flows of mineral resources in the LCI. This 57% damages the safeguard subject for "mineral resources" ("the potential to make use of the value that mineral 534 535 resources can hold"). That is to say, this is the fraction of resources extracted from the ground 536 responsible for the impact on minerals and metals resource use, which should be targeted in any 537 future attempt to reduce the impact of the SOSO approach. Process simulation along the cradle-to-538 gate process chain of metals production enables the calculation of balanced mass data for resource 539 flows (as implemented in this study) and of associated parameters (in particular concentration and 540 mineralogy). This is of potential interest to further assess the accessibility of these resources to any 541 potential future users, in a time-horizon to be defined. Process simulation accordingly appears well-542 adapted to support the quantification of resource dissipation in the LCI and subsequently provide 543 relevant information on associated key hotspots.

#### 545 4 Conclusions and perspectives

546 The SOSO mining approach, developed to exploit the valuable deposits that are not amenable to 547 large-scale mining operations, in particular in Europe, i) avoids the use of explosives and limits the 548 energy consumption of the mining step thanks to the selective extraction of the ore, and ii) limits the 549 use of chemicals and the potentially important impacts that they generate, upstream in the life-cycle. 550 Any further improvement of the environmental performance should build on some of the 551 opportunities identified in this study, with focus on its deployment at a pilot-scale in Bosnia-552 Herzegovina. Firstly, the base load and the gravity separation step represent the largest contributions 553 regarding seven impact categories out of the 13 under study, mainly due to their associated 554 electricity consumption. Therefore, any targeted reduction in impacts should prioritize measures on 555 electricity demand and supply. In particular, the implementation of a renewable electricity mix, 556 instead of the diesel-based generation of electricity as classically implemented in mining and 557 concentration activities, creates space for improvement in environmental performance despite a number of trade-offs in impacts. Secondly, equipment importantly contributes to some impact 558 559 categories, including toxicity and ecotoxicity-related categories. However, the uncertainty in the 560 modelling on these aspects is relatively important, and some of the main levers to reduce the 561 associated impacts are more specifically under the responsibility of other operators upstream in the 562 life cycle. Thirdly, the management of tailings is a potential issue for the environmental performance 563 of the SOSO approach, especially in case of the exploitation of sulfidic ores. The integration into LCA 564 calculations of more refined quantifications of releases from mine tailings is a necessary future 565 development for a more precise assessment of mining activities, including SSM.

566 The SOSO approach includes adaptable flowsheet designs for processing different types of ores. As a 567 consequence of the site-specific flowsheets and operating conditions (e.g. ore grade, or background 568 context of the exchanges with the technosphere), the environmental performance of the SOSO 569 approach is also expected to be site-specific and variable. In this study, mass balance reconciliation 570 along the cradle-to-gate process chain of Pb concentrate production proved particularly relevant to 571 quantify the exchanges with the technosphere and the environment per tonne of Pb concentrate 572 (the functional unit), and to support the discussion relative to resource dissipation along the process-573 chain. In the future, the adaptation and use of mineral processing simulators (such as USIM-PAC®) 574 capabilities to optimize the SOSO process chain when considering ores and processes variability 575 appears a promising step forward. Such an optimization could be performed in a holistic 576 environmental perspective, considering the coupling not only with LCA as showcased in this study, 577 but also with databases relative to primary and secondary metallic ores deposits in Europe.

## 578 Acknowledgements

579 The IMP@CT project received funding from the EU Horizon 2020 Research and Innovation 580 Programme, under Grant no 730411.

581

## 582 References

Berger, M., Sonderegger, T., Alvarenga, R., Bach, V., Cimprich, A., Dewulf, J., Frischknecht, R., Guinée,
J., Helbig, C., Huppertz, T., Jolliet, O., Motoshita, M., Northey, S., Peña, A.C., Rugani, B., Sahnoune, A.,
Schrijvers, D., Schulze, R., Sonnemann, G., Valero, A., Weidema, B.P., Young, S.B., 2020. Mineral
resources in Life Cycle Impact Assessment – part II: recommendations on application-dependent use
of existing methods and on future method development needs. Int. J. Life Cycle Assess.
https://doi.org/10.1007/s11367-020-01737-5

589 Beylot, A., Ardente, F., Penedo De Sousa Marques, A., Mathieux, F., Pant, R., Sala, S. and Zampori, L.,

2020a. Abiotic and biotic resources impact categories in LCA: development of new approaches, EUR
30126 EN, Publications Office of the European Union, Luxembourg, 2020, ISBN 978-92-76-17227-7,

592 doi:10.2760/232839, JRC120170.

Beylot, A., Ardente, F., Sala, S., Zampori, L. 2020b. Accounting for the dissipation of abiotic resources
in LCA: Status, key challenges and potential way forward. Resources, Conservation and Recycling.
Volume 157, June 2020. http://doi.org/10.1016/j.resconrec.2020.104748

596 Beylot, A., Ardente, F., Sala, S., Zampori, L. 2021. Mineral resource dissipation in Life Cycle 597 Inventories. Int J Life Cycle Ass. https://doi.org/10.1007/s11367-021-01875-4

Bodin, J., Muller, S., Brito-Parada, P., Segura-Salazar, J. 2019. Linking mineral processing simulation
with Life cycle assessment (LCA) to forecast potential environmental impacts of small-scale mining
technologies development. Proceedings of the 15th SGA Biennial Meeting, 27-30 August, Glasgow,
Scotland, pages 1581-1584.

- Braun, 2019. Deliverable D4.5 Comparative analysis and requirements. IMPACT confidential report.
  48 pages. 31/03/2019.
- Brochot, S., Villeneuve, J., Guillaneau, J. C., Durance, M.-V., and F. Bourgeois. 2002. USIM PAC 3:
  Design and Optimization of Mineral Processing Plants from Crushing to Refining. In Symposium,
  Mineral Processing Plant Design, Practice and Control, Vancouver, Canada, 479–94. Society for
  Mining, Metallurgy, and Exploration.

Cassard, D., et al. 2014. The Minerals4EU Knowledge Data Platform for managing Web-based mineral
resources information in Europe. Proceedings of Minerals in Circular Economy Conference (MINCE),
Espoo, Finland, November. 2014.

Cassard D, Bertrand G, Billa M, Serrano J-J, Tourlière B, Angel J-M, Gaal G. 2015. ProMine
Anthropogenic Concentrations (AC) database: new tools to assess primary and secondary mineral
resources in Europe. In: Weihed Pär (ed) 3D, 4D and predictive modelling of major mineral belts in
Europe, mineral resource reviews, Springer International Publishing, Switzerland, pp 9–58.
doi:10.1007/978-3-319-17428-0\_2

616 Charpentier Poncelet, A., Loubet, P., Laratte, B., Muller, S., Villeneuve, J., Sonnemann, G. 2019. A 617 necessary step forward for proper non-energetic abiotic resource use consideration in life cycle 618 assessment: The functional dissipation approach using dynamic material flow analysis data. 619 Conservation Elsevier, 151, 104449. Resources, and Recycling. p. 620 https://doi.org/10.1016/j.resconrec.2019.104449

621 Chen, W., Geng, Y., Hong, J., Dong, H., Cui, X., Sun, M., Zhang, Q., 2018. Life cycle assessment of gold
622 production in China. J. Clean. Prod. 179, 143–150. https://doi.org/10.1016/j.jclepro.2018.01.114

623 CostMine. 2018. Mine and mill equipment costs: An estimator's guide 2018. InfoMine USA, Inc.
624 CostMine Division ISSN 1536-7282.

Davidson, A., Binks, S., Gediga, J. 2016. Lead industry life cycle studies: environmental impact and life
cycle assessment of lead battery and architectural sheet production. Int J Life Cycle Assess.
doi:10.1007/s11367-015-1021-5

- Doka, G., 2008. Life Cycle Inventory Data of Mining Waste: Emissions from Sulfidic Tailings Disposal.Gabor Doka Zürich.
- 630 Elomaa, H., Sinisalo, P., Rintala, L., Aromaa, J., Lundström, M. 2020. Process simulation and gate-to-

631 gate life cycle assessment of hydrometallurgical refractory gold concentrate processing. Int J Life

632 Cycle Assess 25, 456–477. https://doi.org/10.1007/s11367-019-01723-6

- EC, (European Commission). 2008. Communication from the Commission to the European Parliament
  and the Council The raw materials initiative: meeting our critical needs for growth and jobs in
  Europe {SEC(2008) 2741}
- EC-JRC (European Commission Joint Research Center), 2010. International Reference Life Cycle Data
   System (ILCD) Handbook General guide for Life Cycle Assessment Detailed guidance. First edition
- 638 (2010) EUR 24708 EN. Publications Office of the European Union, Luxembourg

EC, (European Commission). 2013. Strategic Implementation Plan 2013. Strategic Implementation
Plan for the European Innovation Partnership on Raw Materials Part II. Priority areas, action areas
and actions. Available at https://ec.europa.eu/growth/tools-databases/eip-rawmaterials/en/system/files/ged/1027%2020130723\_SIP%20Part%20II%20complet\_0.pdf

EC, (European Commission). 2019. Communication from the Commission to the European Parliament
the European Council, the Council, the European Economic and Social Committee and the Committee
of the Regions - The European Green Deal. COM(2019) 640 final

- 646 Ecoinvent centre, 2019. Swiss centre for life cycle inventories. Available at:647 https://www.ecoinvent.org/ (Accessed 07 April 2020).
- 648 Fazio, S., Castellani, V., Sala, S., Schau, EM., Secchi, M., Zampori, L. 2018. Supporting information to

649 the characterisation factors of recommended EF Life Cycle Impact Assessment methods, EUR 28888

650 EN, European Commission, Ispra, 2018, ISBN 978-92-79-76742-5, doi:10.2760/671368, JRC109369.

- Fitzpatrick, R. and Moradi, S. 2019. Deliverable D4.2 Logistics. IMPACT confidential report. 338 pages.
  09/10/2019.
- 653 Frischknecht R, Althaus H-J, Bauer C, Doka G, Heck T, Jungbluth N, Kellenberger D, Nemecek T (2007):
- The Environmental Relevance of Capital Goods in Life Cycle Assessments of Products and Services. Int

655 J LCA, DOI: http://dx.doi.org/10.1065/lca2007.02.308

FW Power, 2018. Diesel Generator Fuel Consumption Chart in Litres. Available at:
https://fwpower.co.uk/wp-content/uploads/2018/12/Diesel-Generator-Fuel-Consumption-Chart-inLitres.pdf . Last visit 11<sup>th</sup> May 2020.

- Hong, J.M., Yu, Z.H., Shi, W.X., Hong, J.L., Qi, C.C., Ye, L.P., 2017. Life cycle environmental and
  economic assessment of lead refining in China. Int. J. Life Cycle Assess. 22, 909e918.
- Mancini L., Vidal Legaz B., Vizzarri M., Wittmer D., Grassi G. Pennington D. Mapping the Role of Raw
   Materials in Sustainable Development Goals. A preliminary analysis of links, monitoring indicators,
   and related policy initiatives. EUR 29595 EN, Publications Office of the European Union, Luxembourg,

664 2019 ISBN 978-92-76-08385-6, doi:10.2760/026725, JRC112892.

- Moore, K., McFarlane, D., Finch, D., Roberts, D. 2018. The emerging niche for ethical small-scale
  mining. RFG 2018 Resourcing Future Generations. Premier Conference on Energy, Minerals, Water,
  the Earth. Vancouver, British Columbia (Canada). 16-21 June 2018
- Moore, K. 2019. Resourcing modern industries by responsive mining solutions. April 16, 2019.
  Available at: https://www.openaccessgovernment.org/mining-industry/63464/ Last visit 24/08/2020.

- Moore, K. R., Whyte, N., Roberts, D., Allwood, J., Leal-Ayala, D. R., Bertrand, G., Bloodworth, A. J.
  2020. The re-direction of small deposit mining: Technological solutions for raw materials supply
  security in a whole systems context. Resources, Conservation & Recycling: X Volume 7, September
  2020, 100040. https://doi.org/10.1016/j.rcrx.2020.100040
- Muller, S., Lesage, P., Samson, R. 2016. Giving a scientific basis for uncertainty factors used in global
  life cycle inventory databases: an algorithm to update factors using new information. Int J Life Cycle
- 676 Assess 21, 1185–1196 (2016). https://doi.org/10.1007/s11367-016-1098-5
- Muller, S., Lassin, A., Lai, F., Guignot, S. 2019. Taking into account final mining wastes in LCA: How to
  quantify the impacts of tailings? LCM 2019, Sep 2019, Poznan, Poland. hal-02154855
- Nuss, P., Eckelman, M.J. 2014. Life cycle assessment of metals: a scientific synthesis. PLoS One.
  2014;9(7):e101298. Published 2014 Jul 7. doi:10.1371/journal.pone.0101298
- 681 Palinkaš, L. A., Damyanov, Z. K., Borojević Šoštarić, S., Palinkaš, S. S., Marinova, I. 2016. Divergent
- 682 drift of Adriatic-Dinaridic and Moesian carbonate platforms during the rifting phase witnessed by
- Triassic MVT Pb-Zn and SEDEX deposits; a metallogenic approach. Geol. Croat. 2016, 69, 75–78.
  https://doi.org/10.4154/GC.2016.06
- Palinkaš, L. A., Šoštarić, S. B., Palinkaš, S. S. 2008. Metallogeny of the Northwestern and Central
  Dinarides and Southern Tisia. Ore Geology Reviews. 34, 501–520.
  https://doi.org/10.1016/j.oregeorev.2008.05.006
- Paneri, A., Yan, X., 2020. Renewable Energy Study for the IMP@CT Project. IMP@CT Final
  Conference. 9-12 March 2020. Heartlands World Heritage Mining Site. Redruth, Cornwall, UK
- 690 Personal communication with Marjan Knobloch. 6<sup>th</sup> April 2020.
- Paneri, A., Moore, K., Beylot, A., Muller, S., Yan, X. 2021. Renewable energy can make small scale
  mining in Europe more feasible. Submitted to Resources, Conservation & Recycling.
- Qi, C.C., Ye, L.P., Ma, X.T., Yang, D.L., Hong, J.L., 2017. Life cycle assessment of the hydrometallurgical
  zinc production chain in China. J. Clean. Prod. 156, 451–458.
  https://doi.org/10.1016/j.jclepro.2017.04.084
- Segura-Salazar, J., Lima, F. M., Tavares, L. M. 2019. Life Cycle Assessment in the minerals industry:
  Current practice, harmonization efforts, and potential improvement through the integration with
  process simulation. Journal of Cleaner Production. Volume 232, Pages 174-192

- Sidorenko, O., Sairinen, R., Moore, K. 2020. Rethinking the concept of small-scale mining for
  technologically advanced raw materials production. Resources Policy Volume 68, October 2020,
  101712. https://doi.org/10.1016/j.resourpol.2020.101712
- Sitorus, F., Brito-Parada, P.R. 2020. A multiple criteria decision making method to weight the
   sustainability criteria of renewable energy technologies under uncertainty. Renew Sustain Energy Rev
   127, 109891.
- Tao, M., Xu, Z., Wang, S., Cao, W., Jiang, Y. 2019. Life cycle assessment on lead-zinc ore mining and
  beneficiation in China. Journal of Cleaner Production 237:117833
- 707 UN General Assembly, 2015. Transforming our world: the 2030 Agenda for Sustainable Development.
  708 New York United Nations.
- Van Genderen, E., Wildnauer, M., Santero, N. et al. 2016. A global life cycle assessment for primary
- 710 zinc production. Int J Life Cycle Assess 21, 1580–1593. https://doi.org/10.1007/s11367-016-1131-8
- 711 Weidema B P, Bauer C, Hischier R, Mutel C, Nemecek T, Reinhard J, Vadenbo C O, Wernet G., 2013.
- 712 Overview and methodology. Data quality guideline for the ecoinvent database version 3. Ecoinvent
- 713 Report 1(v3). St. Gallen: The ecoinvent Centre
- 714 Zhang, R., Ma, X., Shen, X., Zhai, Y., Zhang, T., Ji, C., Hong, J. 2020. Life cycle assessment of electrolytic
- 715 manganese metal production. Journal of Cleaner Production 253 (2020) 119951

## 716 Tables

717 Table 1: Application of the SOSO approach for the processing of a high-grade Pb ore at the Olovo

718 pilot plant: total mass and Pb balances after process simulation using USIM-PAC®

| Operation<br>module   | Output flow              | Material flow<br>rate (solid<br>phase), in<br>tonnes/hour | Duration of<br>operation<br>(hours/day) | Solids<br>concentration,<br>in % | Pb<br>concentration<br>in solid phase,<br>in % |
|-----------------------|--------------------------|---|---|----------------------------------|--|
| Selective<br>miner    | Selectively mined<br>ore | 15  | 4.25*                                   | 100                              | 5.47   |
| Comminution           | Processed ore            | 5   | 11.25                                   | 96                               | 5.47   |
|                       | Concentrate              | 0.199   |   | 75                               | 58.7   |
| Gravity<br>separation | Coarse tailings          | 2.49  | 11.25                                   | 90                               | 1.56   |
|                       | Fine tailings            | 2.31  |   | 25                               | 5.10   |

\*of which 3.75 hours actually enable selective extraction for a Run-of-Mine

720

Table 2: Application of the SOSO approach for the processing of Pb-rich ore at the Olovo pilot plant:

722 energy requirement per tonne of final concentrate

| Process step             | Value | Unit                  |
|--------------------------|-------|-----------------------|
| Selective mining         | 156   | kWh/tonne concentrate |
| Comminution              | 54    | kWh/tonne concentrate |
| Mineral separation       | 324   | kWh/tonne concentrate |
| Tailings                 | 31    | kWh/tonne concentrate |
| Base load and dewatering | 387   | kWh/tonne concentrate |
| Total                    | 952   | kWh/tonne concentrate |

723

724

Table 3: Optimum renewable energy system configuration obtained from Homer PRO-based
 simulation for the case of Olovo (main characteristics; Paneri and Yan, 2020)

| Photovoltaics system |                                | Biomass generator  |                    | Converter         |                    | Storage  |                            |
|----------------------|--------------------------------|--------------------|--------------------|-------------------|--------------------|----------|----------------------------|
| Туре                 | Solar PV with<br>ballast       | Size               | 125 kW             | Туре              | Hybrid<br>inverter | Туре     | Lithium-<br>ion<br>battery |
| Panel type           | Flat plate mono<br>cristalline | Capacity<br>factor | 25%                | Rated<br>capacity | 144 kW             | Lifetime | 10 years                   |
| Rated capacity       | 438 kW                         | Fuel type          | Solid biomass      | Lifetime          | 10 years           | Weight   | 100 kg                     |
| Capacity<br>factor   | 13.4%                          | Fuel consumption   | 262<br>tonnes/year |                   |                    |          |                            |
| Lifetime             | 25 years                       |                    |                    |                   |                    |          |                            |

Table 4: Equipment used for the processing of Pb-rich ore at the Olovo pilot plant: maincharacteristics (see SI document 1 for a complete description by type of materials)

|  | Total mass (kg) | Main materials                                    |
|--|-----------------|---|
| Selective miner, in container            | 12000           | Unalloyed and low-alloyed steel                   |
| Comminution, in container                | 10450           | Unalloyed and low-alloyed steel                   |
| Gravity separation, in container         | 27100           | Low-alloyed steel, and to a lower extent plastics |
| Concrete used for on-site implementation | 42000           | Reinforced concrete                               |

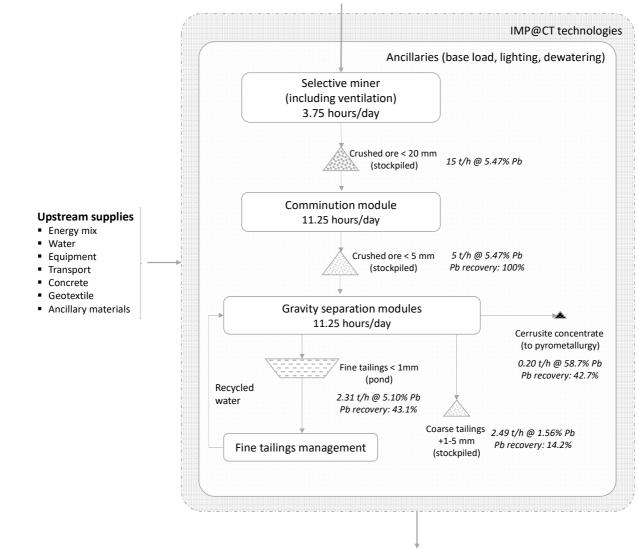
Table 5: Environmental impacts induced by the production of one tonne of Pb concentrate (58.7% of

Pb), distinguishing 13 impact categories (EF method 2.0)

| Impact category                          | Impact value            | Unit                    |
|--|-------------------------|-------------------------|
| Climate change                           | 897                     | kg CO <sub>2</sub> eq   |
| Photochemical ozone formation            | 6.27                    | kg NMVOC eq             |
| Respiratory inorganics                   | 6.98 x 10 <sup>-5</sup> | disease incidence       |
| Non-cancer human health effects          | 2.88 x 10 <sup>-4</sup> | CTUh                    |
| Cancer human health effects              | 2.17 x 10⁻⁵             | CTUh                    |
| Acidification terrestrial and freshwater | 5.37                    | mol H⁺ eq               |
| Eutrophication freshwater                | 8.18 x 10 <sup>-2</sup> | kg P eq                 |
| Eutrophication marine                    | 2.07                    | kg N eq                 |
| Eutrophication terrestrial               | 22.7                    | mol N eq                |
| Ecotoxicity freshwater                   | 355                     | CTUe                    |
| Water scarcity                           | 129                     | m <sup>3</sup> deprived |
| Resource use, energy carriers            | 13,025                  | MJ                      |
| Resource use, mineral and metals         | 8.72                    | kg Sb eq                |

## 736 Figures

- 737 Figure 1: Application of the IMP@CT switch-on switch-off approach to a high-grade Pb deposit in
- 738 Olovo, Bosnia-Herzegovina: system boundaries
- 739
- 740
- 741

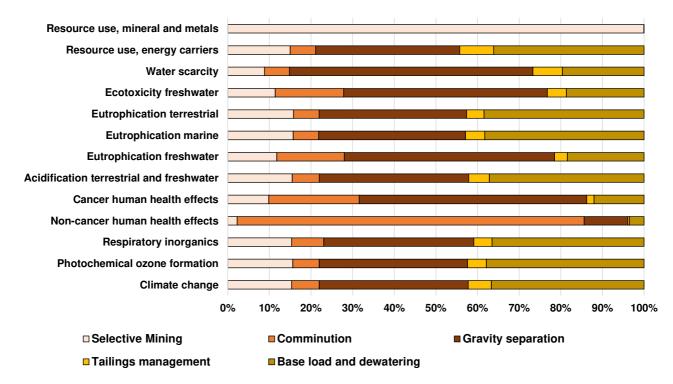


## **Olovo's cerrusite ore** 5.47 % Pb in solid phase

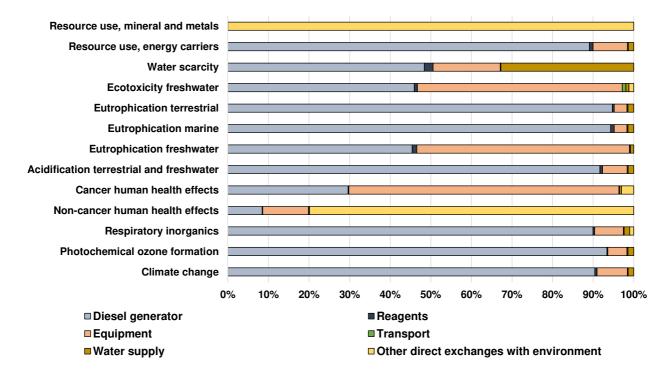
## Emissions to the environment

- Dust emissions to air
- Leachate emissions to water

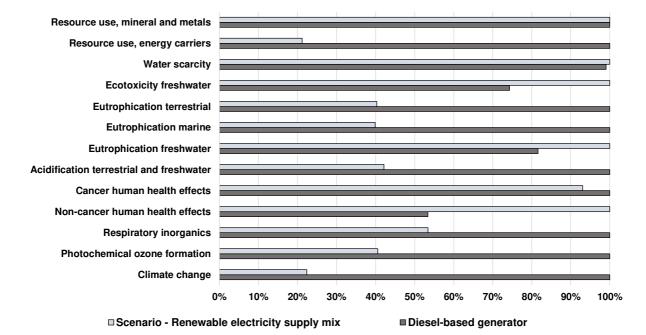
- 743 Figure 2: Life cycle environmental impacts induced by the production of one tonne of Pb concentrate
- 744 at the Olovo site: contributions by process steps of the SOSO approach



- 747 Figure 3: Life cycle environmental impacts induced by the production of one tonne of Pb concentrate
- at the Olovo site: contributions by exchange with the technosphere and the environment



- 751 Figure 4: Comparison of total life cycle environmental impacts induced by the production of one
- tonne of Pb concentrate at the Olovo site, in the case of diesel-based electricity supply versus
- renewable electricity (PV and biomass-based) supply



754